Mediterranean Marine Science Indexed in WoS (Web of Science, ISI Thomson) and SCOPUS The journal is available on line at http://www.medit-mar-sc.net www.hcmr.gr DOI: http://doi.org/10.12681/mms.35817

Quick spreading of the exotic amphipod *Laticorophium baconi* (Shoemaker, 1934): another small stowaway overlooked?

José Manuel GUERRA-GARCÍA¹, Triana REVANALES², Pablo SAENZ-ARIAS¹, Carlos NAVARRO-BARRANCO¹, Sofía RUIZ-VELASCO¹, María PASTOR-MONTERO¹, Juan SEMPERE-VALVERDE^{1,3,4}, Sahar CHEBAANE^{3,5}, Alberto VÉLEZ-RUIZ¹, Gemma MARTÍNEZ-LAIZ¹, Mar SANTOS-SIMÓN^{6,7}, Jasmine FERRARIO⁶, Agnese MARCHINI⁶, Ola Mohamed NOUR⁸, Benoit GOUILLIEUX⁹, Andrew Mark HOSIE¹⁰, Vasilis GEROVASILEIOU^{11,12}, Susana CARVALHO⁴, Paolo BALISTRERI¹³, Benedetto SIRCHIA¹³, Vincenzo RUVOLO¹³, Emanuele MANCINI^{14,15}, Andrea BONIFAZI¹⁶, Jonathan TEMPESTI^{17,18}, Francesco TIRALONGO^{19,20,21}, Sara IGNOTO¹⁹, Victoria FERNANDEZ-GONZALEZ²², Maite VÁZQUEZ-LUIS²³, María del Pilar CABEZAS^{24,25} and Macarena ROS¹

¹Laboratorio de Biología Marina, Departamento de Zoología, Facultad de Biología, Universidad de Sevilla, Avda. Reina Mercedes 6, 41012, Seville, Spain ²Departamento de Biología, Instituto Universitario de Investigación Marina (INMAR), Universidad de Cádiz, Campus Universitario de Puerto Real, 11510, Puerto Real, Cádiz, Spain ³MARE - Marine and Environmental Sciences Centre / ARNET - Aquatic Research Network, Regional Agency for the Development of Research, Technology and Innovation (ARDITI), Edificio Madeira Tecnopolo, Caminho da Penteada, 9020-105 Funchal, Portugal. ⁴Biological and Environmental Sciences and Engineering (BESE), Red Sea Research Center (RSRC), Marine Science Program, King Abdullah University of Science and Technology (KAUST), Thuwal 23955-6900, Saudi Arabia ⁵ Departamento de Biologia Animal, Faculdade de Ciências, Universidade de Lisboa, Campo Grande, 1749-016 Lisboa, Portugal ⁶Department of Earth and Environmental Sciences, University of Pavia, 27100 Pavia, Italy ⁷Department of Zoology and Animal Cell Biology, Faculty of Science and Research Centre for Experimental Marine Biology and Biotechnology PiE-UPV/EHU, University of the Basque Country, Spain ⁸ Department of Biology and Geology, Faculty of Education, Alexandria University, Egypt ⁹ Université de Bordeaux, CNRS, Bordeaux INP, EPOC, UMR 5805, 33600 Pessac, France ¹⁰ Collections and Research, Western Australian Museum, 49 Kew St, Welshpool, WA 6106, Australia ¹¹Department of Environment, Faculty of Environment, Ionian University, Zakynthos, Greece ¹² Hellenic Centre for Marine Research (HCMR), Institute of Marine Biology, Biotechnology and Aquaculture (IMBBC), Thalassocosmos, Gournes, Crete, Greece ¹³ Arpa Sicilia UOC Area Mare, Lingomare Cristoforo Colombo 4521, Loc. Addaura, 90149 Palermo, Italy ¹⁴Dipartimento di Scienze e Tecnologie Biologiche ed Ambientali, DiSTeBA, University of Salento, 73100, Lecce, Italy ¹⁵National Biodiversity Future Center (NBFC), 90100 Palermo, Italy ¹⁶ Dipartimento Stato dell'Ambiente, ARPA Lazio, 00173 Rome, Italy ¹⁷ Dipartimento di Biologia, Università di Pisa (CoNISMa), Via Derna, 1, 56126, Pisa, Italy ¹⁸ Centro Interdipartimentale di Ricerca per Lo Studio Degli Effetti Del Cambiamento Climatico (CIRSEC), Università di Pisa, Via Del Borghetto 80, 56124, Pisa, Italy ¹⁹Department of Biological, Geological and Environmental Sciences, University of Catania, Catania, Italy ²⁰ National Research Council, Institute of Marine Biological Resources and Biotechnologies, Ancona, Italy ²¹ Ente Fauna Marina Mediterranea, Scientific Organization for Research and Conservation of Marine Biodiversity, Avola, Italy ²² Department of Marine Science and Applied Biology, University of Alicante, Carretera San Vicente del Raspeig s/n, 03690, Alicante, Spain ²³ Instituto Español de Oceanografía (IEO-CSIC), Centro Oceanográfico de Baleares, Muelle de Poniente s/n, 07015, Palma de Mallorca ²⁴ Centre of Molecular and Environmental Biology (CBMA), Department of Biology, University of Minho, Campus de Gualtar, 4710-057 Braga, Portugal ²⁵ Institute of Science and Innovation for Bio-Sustainability (IB-S), University of Minho, Campus de Gualtar, 4710-057 Braga, Portugal Corresponding author: José Manuel GUERRA-GARCÍA; jmguerra@us.es

Contributing Editor: Panayota KOULOURI

Received: 06 November 2023; Accepted: 29 November 2023; Published online: 12 December 2023

Abstract

Studies of non-indigenous species (NIS) often tend to focus on medium and large-sized taxa with potential for remarkable ecological and/or economic impact, whereas the early detection of small invertebrates is often delayed due to taxonomic challenge, lack of consistent, standardised monitoring efforts and limited funding. This study represents the first records of the marine amphipod *Laticorophium baconi* (Shoemaker, 1934) in Morocco, Tunisia, Corsica (France), Italy, Greece, Egypt, Saudi Arabia and New Caledonia (France). Furthermore, it reports an expansion of its known distribution in Portugal (earliest and northernmost record for the country and first record for Macaronesia), Spain (earliest record for Atlantic and Mediterranean European waters), and Australia (first record for Indian Ocean). Recreational boating and commercial shipping, mainly through hull fouling and secondarily ballast waters, are proposed as vectors for introduction and secondary spread of *L. baconi*. The following traits, analysed during the present study, could contribute to its invasive potential: (i) quick and extensive spread of the species worldwide, (ii) high ability for short-term colonisation of empty artificial niches, (iv) diet based on detritus suggesting an opportunistic feeding behaviour, and (v) population survival during seasonal fluctuations in different regions. Taxonomic expertise and scientific collaboration, based on multidisciplinary networks of experts, are crucial for the early detection, distribution updates, and risk assessment of small and overlooked stowaways in marine environments.

Keywords: early detection; non-indigenous; Amphipoda; taxonomic expertise; scientific collaboration; anthropogenic dispersal.

Introduction

The introduction of non-indigenous species (NIS) is one of the main threats to global biodiversity (Bax et al., 2003; Pyšek et al., 2020; Ruiz et al., 2020; IPBES, 2023; Ros et al., 2023). To better understand the role of NIS in structuring marine communities and to develop effective management strategies, it is crucial to have a comprehensive and accurate understanding of the global distribution of these species (Marchini & Cardeccia, 2017). Unfortunately, NIS knowledge in marine environments is limited by several factors, including the lack of historical records, few long-term monitoring efforts, funding, long time-lags in detection and reporting, uncertain biogeographical information, and scarcity of specialist taxonomists (Coleman, 2015; Ojaveer et al., 2015; Galil et al., 2018; Zenetos et al., 2017, 2019). Managing NIS becomes particularly difficult once a species is established, underscoring the importance of prevention and early detection (Bergstrom et al., 2018; Carvalho et al., 2023). Therefore, rigorous baseline surveys and collaborative monitoring programmes are required for detecting NIS (Lehtiniemi et al., 2015; Tsiamis et al., 2021; Galanidi et al., 2023). However, most efforts usually focus on conspicuous or medium and large-sized species with clear economic and/or ecological impacts, while overlooking smaller vagile invertebrates (Martínez-Laiz et al., 2020; Cuthbert et al., 2021).

Among vagile fauna, peracarid crustaceans are widely used as environmental indicators (Navarro-Barranco *et al.*, 2020), and have been proposed as a target group for assessing the level of biocontamination (Saenz-Arias *et al.*, 2022a, b). Within peracarids, amphipods are considered as a model group to explore biological invasions in marine ecosystems (Cabezas, 2022). Amphipods are of special concern since: (i) they constitute one of the dominant taxa in shallow-water marine ecosystems, with important ecological roles (Bell, 1991); (ii) they lack pelagic planktonic larval stages and so large dispersal movements can hardly be explained by natural causes (Arfianti

Medit. Mar. Sci., 24/3 2023, 644-665

& Costello, 2020); (iii) some species are prone to inhabit fouling communities and are particularly well-suited for transport on vessel hulls as biofouling (Martínez-Laiz *et al.*, 2022); and (iv) there is a large availability of taxonomic reports and faunistic inventories including marine amphipods from all world regions (Horton *et al.*, 2023). However, it is likely that the actual number of non-indigenous amphipods is underestimated mainly due to the presence of cryptogenic species, unresolved taxonomy of cryptic species complexes and overlooked introductions (Marchini & Cardeccia, 2017; Martínez-Laiz *et al.*, 2020).

The early detection of certain non-indigenous amphipods in the Mediterranean region, such as the caprellids Caprella scaura Templeton, 1836 or Paracaprella pusilla Mayer, 1890, has been achieved through distinctive and easily recognizable characteristics (e.g., Ros et al., 2014a), which are strikingly different from those exhibited by related Mediterranean species (e.g., Krapp-Schickel, 1993). However, the time lag between an introduction and its first detection can be significantly delayed in taxonomically challenging non-indigenous amphipods (e.g., Jassa slatteryi Conlan, 1990 or Stenothoe georgiana Bynum & Fox, 1977), which could be largely overlooked due to misidentifications with morphologically similar native species (Bonifazi et al., 2018; Beermann et al., 2020; Martínez-Laiz et al., 2020). Indeed, Zenetos et al. (2019) refer to a significant time lag between detection and publication due to lack of taxonomic expertise. Stenothoe georgiana stood out as a primary example of how combining taxonomic expertise, scientific cooperation based on a research network, and efficient monitoring programmes can result in the successful detection of NIS (Martínez-Laiz et al., 2020).

In 2018, *Laticorophium baconi* (Shoemaker, 1934) (Amphipoda: Corophiidae), a small amphipod likely native to the Pacific coast of North and Central America (Shoemaker, 1934, 1949; Bousfield & Hoover, 1997; Fofonoff *et al.*, 2018), was found inhabiting fouling communities on mooring buoys of the marina Sant Carles

de la Ràpita, Tarragona, on the Spanish Mediterranean coast (Gouillieux & Sauriau, 2019) (Table 1). This was the first record for this species in European waters. Fifty years ago, in 1967, the species was first found outside its native range in Hawaiian Islands, in Kaneohe Bay, Oahu, and Coconut Island Inlet, Hawaii (Barnard, 1970). Later, in 1973 it was reported in Pearl Harbor. Oahu (Coles et al., 1999) and the species was also cited from other harbours of Oahu Island, and at Allen, on Kauai (Fofonoff et al., 2018). The earliest record of L. baconi in the Northwest Atlantic corresponds to the Laguna Madre, Texas (McKinney, 1977; LeCroy, 2004) and the species is currently distributed in South Carolina, Florida and Gulf of Mexico (LeCroy, 2004; Winfield et al., 2015). In 1985, L. baconi was also collected in Hong Kong, China and considered established there (Hirayama, 1990; Lowry, 2000; Fofonoff et al., 2018; Rahim et al., 2022). In 1990 it was found at Bass Point, New South Wales, Australia (Storey, 1996; Hayes et al., 2005; Ahyong & Wilkens, 2011; Fofonoff et al., 2018). Navarro-Barranco et al. (2022) confirmed an established population of the species in New South Wales, reaching very high densities in Chowder Bay, Sydney. In 2001, L. baconi was recorded from Rio de Janeiro, Brazil (Valério-Berardo & de Souza, 2009; Serejo & Siguiera, 2018). In 2006, it was collected from the hull of a boat at Opua, New Zealand (McFadden et al., 2007; Ahyong & Wilkens, 2011). In 2007-2009, live specimens of L. baconi were found in hull fouling associated to commercial transoceanic vessels in Halifax harbour, Nova Scotia (Sylvester et al., 2011). Although the establishment of the species in the area is not confirmed, this citation represents the northernmost record in the West Atlantic Ocean.

The presence of L. baconi in marinas from the Iberian Peninsula (Gouillieux & Sauriau, 2019; Saenz-Arias et al., 2022a,b; Revanales et al., 2023; Ruiz-Velasco et al., 2023) drew attention to the possibility that the species could have been overlooked and/or potentially confused with other Corophiidae species, such as Apocorophium acutum (Chevreux, 1908). Early and rapid dissemination of information among colleagues encouraged the re-examination of old samples and the collection of new ones to investigate whether the species was present in the Mediterranean Sea and other world locations. Based on this collaboration, the main objectives of the present study were to: (i) update the worldwide distribution of L. baconi, including new records, and taxonomic and ecological remarks; (ii) characterise its population density, short-term colonisation ability, and diet (as a proxy of feeding habits); and (iii) discuss the invasion dynamics and potential vectors of its introduction.

Material and Methods

Sampling surveys to update the known worldwide distribution of L. baconi

Specimens of Corophiidae were collected during several sampling surveys carried out by different research teams between 1996 and 2023 (Fig. 1, Table 2, Text S1). The geographic coverage of samples spanned from the Atlantic Ocean (Portugal, including Macaronesian Islands, and Spain) to the Mediterranean Sea (Spain, Morocco, Tunisia, France, Italy, Greece and Egypt), Red Sea (Saudi Arabia) and Indo-Pacific Ocean (Australia and New Caledonia, France). Samples were mainly collected from artificial substrates in marinas, ports and aquaculture facilities, and occasionally in natural habitats. Different sampling techniques were used, including: sampling of biogenic substrates (basibionts), scrapings of fouling communities, deployment of different artificial collectors (e.g., PVC plates, experimental ropes or fish nets), Rapid Assessment Surveys (RAS) or collection of floating marine debris. After collection, most of the samples were fixed with 70-96% ethanol (occasionally with 4% formalin seawater solution), sieved with a mesh size between 0.5 and 1 mm, sorted and checked for the presence of L. baconi. In the case of Saudi Arabia, specimens were not collected but detected with eDNA (see the detailed description of all sampling techniques by country/area in Text S1).

Voucher material of the species is deposited in Museo Nacional de Ciencias Naturales (MNCN, Madrid, Spain), Muséum national d'Histoire naturelle (MNHN, Paris, France), Museo di Storia Naturale dell'Università di Pavia (MSNPV, Pavia, Italy), Museum of Zoology of the University of Palermo (MZPA, Palermo, Italy), Museo di Biologia Marina "Pietro Parenzan", University of Salento (MBMCA, Salento, Italy) and Western Australia Museum (WAM, Perth, Australia) (see Table S1 for a detailed information on the voucher specimens deposited in museums including Museum Catalogue numbers, sampling locations, coordinates, collection date, substrates, and numbers of specimens deposited).

Population density, gut content analyses, colonisation ability and temporal analysis in Spain

Five marinas from southern Spain (Chipiona, Puerto América, La Línea, Fuengirola, and Almería) were selected to characterise population density, dietary contents, and colonisation success of *L. baconi*. Details of marinas (surface area, berths number and density of human population) are included in Guerra-García *et al.* (2021a). The region where the marinas are located (Strait of Gibraltar and surrounding areas) is very important for commercial and recreational maritime traffic, and a hot spot for biological invasions (Drake & Lodge, 2004). Indeed, Puerto América marina has been suggested as an excellent location for studying fouling communities on artificial substrates and an appropriate scenario for monitoring NIS settlement (Ros *et al.*, 2013; Gavira-O'Neill *et al.*, 2018).

For population density estimation, sampling was conducted in June-July 2017 across the five marinas. Three random floating pontoons were haphazardly surveyed at each marina. On each pontoon, three random grids $(15 \times 15 \text{ cm})$ were set on the submerged portion of pontoons close to the surface and the fouling community

Date	Country	Localities	Habitat/substrates	References
1890	USA/Rusia	Bering Sea (Albatross St. 3253)	ı	Shoemaker, 1934
1926*	Peru	off coast of Peru, north of Paita	ı	Shoemaker, 1934
	USA	Venice and Santa Monica, southern California		Shoemaker, 1934
1935	USA	Newport Bay, California	1	Shoemaker, 1949
	USA	La Jolla, Corona Del Mar, San Pedro, California	,	Shoemaker, 1949
ı	Costa Rica	Salinas Bay	ı	Shoemaker, 1949
1962-1964	Ecuador	Galapagos Islands	Intertidal and shallow waters	Barnard, 1979
1962-1964	Mexico	Gulf of California (Puerto Peñasco, Bahía Kino, Bahía de Los Angeles, Topolobampo, Isla Espiritu Santo, Bahía San Evaristo)	Intertidal and shallow waters	Barnard, 1979; García-Madrigal, 2007
1964	Canada	Pidwell Reef, North-Central mainland coast; off Brady's Beach, Southern mainland coast	1	Bousfield & Hoover, 1997
1965	Canada	Hecate Strait, Queen Charlotte Islands	ı	Bousfield & Hoover, 1997
1966	USA	Juan de Fuca Strait, Washington	I	Bousfield & Hoover, 1997
1967	USA	Hawaiian Islands (Kaneohe Bay, Oahu and Coconut Island Inlet, Hawaii)	Harbour, alga <i>Dictyospora</i> and coral head	Barnard, 1970, 1971
1969	USA	Alaska (Unimak and IzeMbek lagoon, Aleutian Islands)	ı	Bousfield & Hoover, 1997
1975	Canada	Gooding Cove, Vancouver Island	1	Bousfield & Hoover, 1997
1976-1978	Canada	Burrard Inlet, Southern mainland coast	I	Bousfield & Hoover, 1997
	USA	Laguna Madre and Boca Chica Beach, Texas	ı	McKinney, 1977; LeCroy, 2004
1985	China	Hong Kong, Daya Bay and adjacent waters	1	Hirayama, 1990; Lowry, 2000; Rahim <i>et al.</i> , 2022
1990	Australia	Bass Point, New South Wales	30 m	Storey, 1996; Hayes et al., 2005; Ahyong & Wilkens, 2011; Fofonoff et al., 2018;

E | | | | | | | | | Medit. Mar. Sci., 24/3 2023, 644-665

Continued

Date	Country	Localities	Habitat/substrates	References
1998-2002	USA	St. Andrew Bay, Florida	Algae and hydroids from jetties	Foster <i>et al.</i> , 2004
2001	Brazil	22.91917° S, 43.83472° W, Rio de Janeiro	Intertidal	Valério-Berardo & De Souza, 2009
ı	Brazil	Laguna de Itaipú, Rio de Janeiro	1	Serejo & Siqueira, 2018
T	NSA	Murrells Inlet, South Carolina	ı	LeCroy, 2004
ı	USA	Horn Island, Mississippi, Gulf of Mexico	ı	LeCroy, 2004
ı	USA	Titusville and Hutchinson Island, Florida	I	LeCroy, 2004
ı	USA	between Cape Sable and Cape Romano, St. Petersburg and St. Andrew Bay, Florida	1	LeCroy, 2004
2005	Mexico	San Quintin Bay, Baja California	Seagrass Zostera marina	Quiroz-Vázquez et al., 2005
2006	New Zealand	Opua, Bay of Islands	Hull fouling (keel of a boat)	McFadden <i>et al.</i> , 2007; Ahyong & Wilkens, 2011
2006	USA	Saint Joseph Bay, Florida	Sponge Amphimedon viridis	Huang <i>et al.</i> , 2008
2007-2009	Canada	Vancouver port	Hull fouling (commercial transoceanic vessels)	Sylvester et al., 2011
2007-2009	Canada	Halifax port	Hull fouling (commercial transoceanic vessels)	Sylvester et al., 2011
2011-2021	Spain	Marinas of Southern Spain: Chipiona, Puerto América, Barbate, La Línea, Fuengirola and Almería	Fouling communities of pontoons	Saenz-Arias et al., 2022a,b
2012	Mexico	Puerto Progreso	Macroalgae from piles and buoys	Martín <i>et al.</i> , 2013; Winfield <i>et al.</i> , 2015
2017	Australia	Chowder Bay, Sydney	Ropes (artificial habitat units)	Navarro-Barranco <i>et al.</i> , 2022
2017	Spain	Marinas of Southern Spain: Chipiona, Rota, Puerto América, Sancti Petri, Conil, Barbate and La Línea	Fouling communities of pontoons	Revanales et al., 2023
2018	Spain	Marina Sant Carles de la Ràpita, Tarragona	Fouling communities on mooring buoy	Gouillieux & Sauriau, 2019
2019	Portugal and Spain	Marinas of Southern Portugal: Albufeira and Faro Marinas of Southern Spain: Isla Canela, Isla Cristina, El Rompido, Rota, Puerto América, Sancti Petri, Málaga and Almería	Fouling communities as- sociated to the polychaete Sabella spallanzanii	Ruiz-Velasco <i>et al.</i> , 2023

Table 1 continued

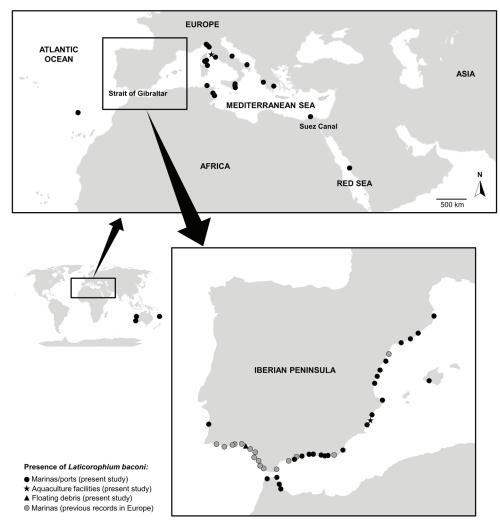


Fig. 1: New records for *Laticorophium baconi* worldwide, with detail on its distribution along the Iberian Peninsula. Previous records of the species in European waters provided by Gouillieux & Sauriau (2019), Saenz-Arias *et al.* (2022a), Revanales *et al.* (2023) and Ruiz-Velasco *et al.* (2023) are also indicated. Although all the records included in the map correspond to ports, marinas, aquaculture facilities and floating debris, one juvenile was found in natural habitats of the Grand récif de Koumac, New Caledonia (see Table 2).

was scraped (Saenz-Arias *et al.*, 2022b). Samples were washed through a mesh sieve of 0.5 mm, and the retained fraction was fixed in 96% ethanol. In the laboratory, invertebrate vagile macrofauna was sorted and specimens identified as *L. baconi* separated and counted. Abundances were expressed as individuals per m².

To characterise the diet of *L. baconi*, a total of 125 specimens collected during this population density study (25 specimens per marina) were examined. Individuals were analysed following the methodology proposed by Bello & Cabrera (1999), which has been used for dietary characterisation of amphipods (see details in Guerra-García *et al.*, 2014; Ros *et al.*, 2014b).

To assess the colonisation and recruitment ability of *L. baconi* in artificial substrates, three-dimensionally folded plastic extendable meshes (30 x 50 cm, and 50 ml volume) were randomly placed in each marina (three replicates per marina) submerged at a depth of 1 m. These collectors can recruit a high abundance and diversity of species, including NIS, and constitute a standardised methodology for the study of motile macroinvertebrates in marinas (Ros *et al.*, 2019, 2020; Scribano *et al.*, 2021; Revanales *et al.*, 2022). Collectors were deployed for one-month period (August

2021). At the end of this period, they were carefully retrieved and meshes were enclosed in a plastic pot before breaking the rope-tie (Ros *et al.*, 2020). Collectors were repeatedly washed with freshwater to release the vagile fauna. The freshwater with the released fauna was filtered through a 0.5 mm mesh-sized sieve and preserved in 96% ethanol. In the lab, the retained biological material was sorted and *L. baconi* specimens counted. Abundance was expressed as individuals per collector.

To explore the presence of *L. baconi* throughout the year, data from two monitoring programs carried out in 2012, one located in Puerto América marina, Cádiz, and the other one in Palma marina, Balearic Islands, were analysed. In Puerto América marina, three replicates of the hydroid *Eudendrium racemosum* (Cavolini, 1785) and the bryozoan *Amathia verticillata* (delle Chiaje, 1822) were sampled monthly from the submerged portion of pontoons close to the surface. In Palma marina, three replicates of the hydroid *E. racemosum* were collected monthly for the same purpose. Samples were fixed in ethanol 96%, sieved using a mesh size of 0.5 mm and checked for the presence of *L. baconi*.

Country/Locality	Date	Coordinates	Substrates
PORTUGAL:			
Sines marina	9 May 2011, Apr 2019	37.95053° N, 8.86511° W	Bn (pontoons)
Albufeira marina*	10 May 2011	37.08487° N, 8.26617° W	Bn (pontoons)
Faro marina*	11 May 2011	37.01497° N, 7.93669° W	Bn (pontoons)
Calheta marina, Madeira	Jan 2022	32.71792° N, 17.17247° W	Fc (plates)
SPAIN:			
Marinas:			
Isla Canela*	16 May 2011	37.18650° N, 7.34000° W	Bn (pontoons)
El Rompido*	25 Nov 2010, 16 May 2011, 5 Sep 2021	37.21617° N, 7.12872° W	Bn (pontoons)
Chipiona*	17 May 2011, 6 Sep 2021	36.74486° N, 6.43033° W	<i>Av, Bn</i> (pontoons, buoys, mooring ropes, hull fouling)
Puerto América*	9 Jul 2010, 2012 (see Table S2)	36.54144° N, 6.28400° W	<i>Av</i> , <i>Bn</i> , <i>Er</i> , Fc, <i>Ti</i> (pontoons, buoys, mooring ropes, hull fouling)
La Línea (Puerto Chico)*	17 Jul 2010	36.15989° N, 5.35756° W	Bn (pontoons, buoys, mooring ropes, hull fouling)
Fuengirola*	15 May 2011, Apr 2019, 8 Sep 2021	36.54161° N, 4.61719° W	Bn, Ee, Ss (pontoons, buoys, mooring ropes, hull fouling)
Benalmádena	15 May 2011, Apr 2019	36.59597° N, 4.51231° W	Bn (pontoons)
Málaga*	3 Jul 2011	36.70824° N, 4.41282° W	Bn, Ss (pontoons)
Caleta Vélez	3 Jul 2011, Apr 2019, 8 Sep 2021	36.74883° N, 4.06731° W	Bn (pontoons)
Marina del Este	9 Sep 2021	36.72533° N, 3.72597° W	Fc (pontoons)
Motril	2 Jul 2011, Apr 2019	36.72417° N, 3.52875° W	Bn, Ss (pontoons)
Adra	Apr 2019, 9 Sep 2021	36.74703° N, 3.02042° W	Bn (pontoons)
Almerimar	1 Jul 2011	36.69700° N, 2.79178° W	Bn, Fc (pontoons)
Roditetas	1110111	MOVVJUJ C IN OCJJZL JC	Dis (accutocano)

Country/Locality	Date	Coordinates	Substrates
Almería*	1 Jul 2011, 9 Sep 2021	36.83150° N, 2.46167° W	Bn (pontoons, buoys, mooring ropes, hull fouling)
Carboneras	30 Jun 2011	36.99106° N, 1.89633° W	Bn (pontoons)
Torrevieja	29 Jun 2011	37.97472° N, 0.68322° W	Bn (pontoons)
Alicante	29 Jun 2011	38.33964° N, 0.48631° W	Bn (pontoons)
Dénia	28 Jun 2011	38.84551° N, 0.11161° E	Av, Bn (pontoons)
Valencia	28 Jun 2011	39.42811° N, 0.33239° W	Av, Bn (pontoons)
Burriana	28 Jun 2011	39.86081° N, 0.07275° W	Bn (pontoons)
Oropesa del Mar	28 Jun 2011	40.07533° N, 0.13331° E	Bn (pontoons)
Benicarló	27 Jun 2011	40.41536° N, 0.43367° E	Av, Bn (pontoons)
Tarragona	27 Jun 2011	41.10861° N, 1.25194° E	Bn (pontoons)
Vilanova Geltrú	27 Jun 2011	41.21358° N, 1.72906° E	Av, Bn (pontoons)
Barcelona	26 Jun 2011	41.37725° N, 2.18292° E	Av, Bn (pontoons)
L'Estartit	25 Jun 2011	42.05400° N, 3.20603° E	Av, Bn (pontoons)
Palma, Balearic Islands	2012 (see Table S2)	39.56272° N, 2.62836° E	Er (pontoons)
Ceuta, North Africa	29 May 2011	35.88958° N, 5.31619° W	Av, Bn (pontoons)
Offshore aquaculture facilities:			
Guardamar del Segura	Jul 2010, Jul 2011	38.09608° N, 0.60439° W	Fc (Fish farm)
Guardamar del Segura	Jul 2011	38.10600° N, 0.59525° W; 38.06678° N, 0.60986° W	Artificial collector
Guardamar del Segura	Jul 2011	38.06678° N, 0.60986° W	Nocturnal plankton haul
Floating debris:			
Mazagón marina	19 Mar 2023, 12-16 Apr 2023, 14 Jun 2023	37.13172°N, 6.82850° W	Detached floating ropes
MOROCCO:			
Tanger marina	31 May 2011	35.78731° N, 5.80594° W	Bn (pontoons)
Kabila marina	30 May 2011	35.71986° N, 5.33550° W	Av, Bn (pontoons)
M'Diq marina	30 May 2011	35.68269° N, 5.31364° W	Av, Bn (pontoons)

6	Date	Coordinates	Substrates
TUNISIA:			
Bizerte marina	Aug 2021	37.27456° N, 9.88156° E	Fc (RAS: pontoons, buoys, mooring ropes, etc)
El Kantaoui marina	Aug 2021	35.89392° N, 10.59797° E	Fc (RAS: pontoons, buoys, mooring ropes, etc)
Monastir marina	Aug 2021	35.77969° N, 10.83325° E	Fc (RAS: pontoons, buoys, mooring ropes, etc)
ED ANCE.			
Bonifacio marina. Corsica	20 Oct 2020	41.38945° N. 9.15988° F	Fc (Hvdrozoa, hand collection)
Porto-Vecchio marina, Corsica	15 Oct 2020, 27 Oct 2020	41.58788° N, 9.29034° E, 41.58794° N, 9.28983° E	Fc (brushing technique)
ITALY:			
Olbia port, Sardinia	24 May 2010	40.92167° N, 9.50500° E	Fc (concrete docks)
La Spezia port and marina	4 Jun 2010, Jul 2013, Oct 2018	44.10417° N, 9.83417° E	Fc (concrete docks and plates)
Fezzano marina	Aug 2021, Feb 2022	44.08028° N, 9.82806° E	Fc (plates)
Le Grazie marina	Aug 2021, Feb 2022	44.06769° N, 9.83569° E	Fc (plates)
Port of Livorno (touristic harbour)	Jun 2019, Mar-Apr 2023	43.54753° N, 10.30847° E	Fc (concrete docks and artificial substrates)
Orbetello lagoon (fish farm)	2 Mar 2023	42.43200° N, 11.16306° E	Fc (floating dock)
Civitavecchia port (marina)	15 May 2023	42.09400° N, 11.78919° E	Fc, Mg, ascidians (mooring ropes and buoys)
Civitavecchia port (fishing dock)	25 Jun 2023	42.09561° N, 11.78836° E	Fc (mooring ropes)
Riposto port (marina), Sicily	8 Jul 2023	37.72906° N, 15.20917° E	Fc (mooring ropes)
Catania port, Sicily	Jul 2022	37.49906° N, 15.09853° E	Fc (plates)
Siracusa harbour (marina), Sicily	15 Jul 2023	37.06622° N, 15.29094° E	Fc (mooring ropes)
Port of Brindisi	7 Aug 2023	40.65967° N, 17.96383° E	Av
Port of Ortona	19 Nov 2023	42.34667° N, 14.41533° E	Fc (mooring ropes)

Country/Locality	Date	Coordinates	Substrates
GREECE:			
Zakynthos harbour	Nov 2022	37.78406° N, 20.90233° E	Fc (RAS: pontoons, buoys, mooring ropes, etc)
Nafplio port marina	Nov 2022	37.56686° N, 22.79481° E	Fc (RAS: pontoons, buoys, mooring ropes, etc)
EGYPT:			
Abu-Qir military port	3 Sep 2022	31.32067° N, 30.07544° E	Fc (RAS: pontoons, buoys, mooring ropes, etc)
SAUDI ARABIA:			
Jeddah Islamic Port	Mar-Jul 2011	21.46597° N, 39.16661° E	Fc (plates) Samples identified by eDNA
AUSTRALIA:		20.66199° S. 116.70087º E:	
Dampier, WA	27 Mar 2011, 4 Jul 2011	20.58333° S, 116.63333° E	Fc (hull fouling)
Fremantle (Inner harbour, North Mole, Rous Head and Rocky Bay), WA	Apr-May 1999, 12 Sep 2011	32.04836° S, 115.74322° E; 32.05000° S, 115.73330° E; 32.05000° S, 115.75000° E; 32.03019° S, 115.75978° E	Fc (scraping)
Cockburn Sound (Henderson, Kwinana Grain Terminal), WA	25 Apr 1999, Sep-Oct 2011, Feb-Mar 2012	32.25411° S, 115.74272° E; 32.15509° S, 115.76319° E	Fc (hull fouling)
Bunbury (Inner Harbour), WA	Mar 1996	33.32000° S, 115.66000° E	Fc (pylons)
NEW CALEDONIA (FRANCE):			
Marina de Koumac	18-19 Nov 2019	20.57994° S, 164.27481° E; 20.58086° S, 164.27469° E; 20.58136° S, 164.27383° E	Fc
Grand récif de Koumac	18 Nov 2019	20.83092° S, 164.27808° E	Natural habitats on the reef (only one juve- nile)

Results

New records and spreading of L. baconi

The known distribution records of *L. baconi* prior to the present study are listed in Table 1, including citations of its putative native range (throughout the whole eastern North Pacific from Bering Sea to north Peru), and records from artificial structures or human impacted habitats (mainly port environments) within the introduced range. Comprehensive data regarding habitat and substrate suitability remains limited.

The present study provides the first records of L. baconi in Morocco, Tunisia, Corsica (France), Italy, Greece, Egypt, Saudi Arabia and New Caledonia (France) in the South Pacific, showing the worldwide spreading of the species (Table 2; Figs. 1, 2). Specimens from Saudi Arabia were identified based on eDNA, and no specimens were available for morphological confirmation. Additionally, new locality records are provided for countries where the species had previously been identified, such as Portugal, Spain and Australia. This study represents the earliest and northernmost record for mainland Portugal (2011) and the first record for Macaronesia. Furthermore, it also allows for backdating the earliest records for Atlantic and Mediterranean European waters, since the species was confirmed to be already present in 2010 in Atlantic marinas of El Rompido and Puerto América, the Mediterranean marina of La Línea, the aquaculture facilities of Guardamar del Segura, Alicante, and the ports of Olbia and La Spezia, Italy. Therefore, the species has been inhabiting the Mediterranean and nearby Atlantic regions for over a decade, being repeatedly misidentified. Within Australian waters, the species had been documented only from the southeast coast of New South Wales (1990)

(Table 1), and here we confirm its presence in temperate Western Australia since 1996 (Table 2), making it the official first record of the species in the Indian Ocean, with records from tropical Western Australia being made more recently (2011). New records from New Caledonia (2019), Tunisia (2021), Saudi Arabia (2021), Greece (2022), and Egypt (2022) are more recent. To our knowledge, specimens from New Caledonia also represent the first record of the Corophiini tribe in this region.

Within the Iberian Peninsula, the species is mainly distributed in the southern region, spanning from Sines (SW Portugal) to Almería (SE Spain). However, its presence was also documented along the Mediterranean coast, from marinas in Alicante (Torrevieja) to Gerona (L'Estartit), including the Balearic Islands (Palma) (Fig. 1; Tables 1, 2). In those marinas that were frequently sampled from 2010/2011 to 2021/2022 during this or previous studies in Spain (Isla Canela, El Rompido, Chipiona, Puerto América, Barbate, La Línea, Fuengirola, Caleta de Vélez and Almería) and Italy (Gulf of La Spezia: locality of La Spezia, Fezzano and Le Grazie) (see Tables 1, 2 and Saenz-Arias et al., 2022a,b; Revanales et al., 2023; Ruiz-Velasco et al., 2023), the occurrence of the species was consistent throughout the entire 10-year period, thus confirming its successful establishment in Mediterranean and Atlantic waters.

Identification remarks

The morphology of the studied specimens of *L. ba-coni* (Figs. 3 and 4) agrees with the original description of Shoemaker (1934) based on material from its putative native range, as well as with the redescription provided by Gouillieux & Sauriau (2019) using the specimens

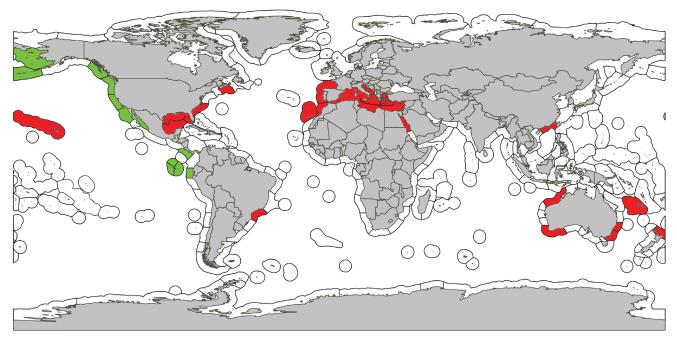


Fig. 2: Updated worldwide distribution of *Laticorophium baconi* including its introduced range (in red) and its putative native range (in green). Information based on data showed in Tables 1 and 2. Presence of the species in the Red Sea requires further validation based on morphological identification.




Fig. 3: SEM micrographs of males and females in lateral view of *Laticorophium baconi* from La Línea (Puerto Chico marina), Cádiz, September 2021.

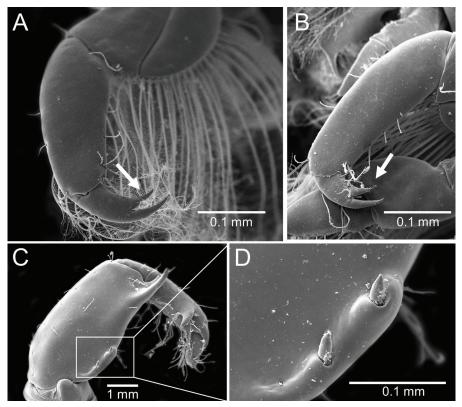


Fig. 4: SEM micrographs of *Laticorophium baconi* from La Línea (Puerto Chico marina), Cádiz, September 2021. Gnathopod 2 of male (A) and female (B) showing the detail of dactylus. Male antenna 2 (C) showing detail of two robust setae on article 4 (D).

from the introduced range. The species closely resembles the cosmopolitan *Apocorophium acutum*, with urosome segments fused, uropod 1 inserted ventrally and male antenna 2 processes. However, both species can be mainly differentiated by the dactylus of gnathopod 2, with one tooth on flexor margin in *L. baconi* (Fig. 4 A, B) and 2-3 teeth in *A. acutum*. Genus *Hirayacorophium* Myers, 2022 (previously known as *Hirayamaia*) is also provided with a single tooth, but the urosome lateral margin is smooth (*Hirayacorophium*) instead of notched (*Laticorophium*) (see Gouillieux & Sauriau, 2019 for details). The main difference between *L. baconi* and the other single species of the genus, *Laticorophium bifurcatum* Myers & Nithyanandan, 2016, is the presence of robust setae in ventral margin of the article 4 of antenna 2 in males of *L. baconi* (Fig. 4 C, D) and absence in *L. bifurcatum* (Myers & Nithyanandan, 2016; Gouillieux & Sauriau, 2019). Although most of the studied specimens were provided by 2

robust setae in article 4 of antenna 2 (Fig. 4 C, D), some specimens from the Spanish coast and Western Australia had only a single robust seta.

The body length of adult specimens of *L. baconi* ranged from 1.2 to 4.1 mm. Data per country revealed similar sizes in all populations worldwide; Portugal: 1.6-3.1 (n=10); Spain: 1.3-3.8 (n=122); Morocco: 1.4-3.5 (n=20); Tunisia: 1.2-3.2 (n=15); Italy: 1.6-4.0 (n=109); Greece: 1.4-3.3 (n=14); Egypt: 1.4-2.1 (n=12), Australia: 1.4-4.1 (n=60); New Caledonia: 1.7-3.2 (n=14). The larger sizes corresponded to ovigerous females.

Habitat use

The majority of records provided in this study correspond to port environments. Laticorophium baconi was found inhabiting fouling communities attached to artificial substrates such as pontoons, concrete docks, mooring ropes or buoys. This amphipod was often associated with the bryozoans Bugula neritina (Linnaeus, 1758), Amathia verticillata and Tricellaria inopinata d'Hondt & Occhipinti Ambrogi, 1985, the hydroid Eudendrium racemosum, the mussel Mytilus galloprovincialis Lamarck, 1819, the tubes of the polychaete Sabella spallanzanii (Gmelin, 1791) and the rhodophyte Ellisolandia elongata (J.Ellis & Solander) K.R.Hind & G.W.Saunders (Table 2). Moreover, L. baconi specimens were collected from PVC settlement plates or artificial collectors (e.g., Madeira, Spain, Italy and Saudi Arabia) and vessel hulls (e.g., Spanish coast or Western Australia). Although the sampling efforts of this study were focused on marinas, L. baconi was also recorded in fouling communities of aquaculture facilities, plankton samples, and floating debris (detached ropes) (Table 2). Only some specimens were found in the offshore aquaculture facilities of Guardamar del Segura, Spain while L. baconi strongly dominated the fouling community in the fish farm of Orbetello, Italy. Of the nine floating ropes collected in Mazagón marina (Huelva), L. baconi was present in eight of them, showing high abundances (more than 1,000 specimens including ovigerous females).

Population density, feeding habits, colonisation ability and temporal analysis in Spain

High densities of *L. baconi* were recorded in floating pontoons on marinas from both the Atlantic and Mediterranean coasts of Southern Spain (Chipiona: 894 ± 320 individuals/m², Puerto América: 5388 ± 1979 , La Línea: 760±289, Fuengirola: 10844±5034, Almería: 222±141, mean±SE).

This amphipod clearly showed a detritivorous diet. Digestive contents were found in 123 of the 125 analysed specimens and consisted almost exclusively of detritus in all specimens. The total area occupied by content (detritus) in the whole digestive tract ranged from 51% in Chipiona to 69.2% in Fuengirola. In two specimens, some microalgae were found in the gut (probably ingested to-

gether with the detritus).

Laticorophium baconi showed a high colonisation ability according to the results of the experimental colonisation of artificial substrates in the five marinas of southern Spain. All collectors were colonised by the species after one month of deployment. Densities ranged from 8 to 880 specimens per collector (Chipiona: 543±229, Puerto América: 25±13, La Línea: 211±33, Fuengirola: 91±42, Almería: 49±9, mean±SE).

Regarding the temporal analysis of the presence of *L. baconi*, the species was registered throughout the whole year in Puerto América marina (Table S2), as long as substrates were present. Similarly, in Palma marina, the species was detected in most of the months sampled, except during the coldest months (January and February).

Discussion

Invasion patterns and worldwide distribution of L. baconi

The amphipod Laticorophium baconi has been reported as introduced in Hawaii, China, Australia, New Zealand, the East coast of USA and Canada, the Gulf of Mexico, Brazil, Portugal and Spain (Table 1 and references herein, Fig. 2). This study represents its first record in Morocco, Tunisia, Corsica (France), Italy, Greece, Egypt, Saudi Arabia and New Caledonia (France). Furthermore, it reports an expansion of its known distribution in Portugal, Spain and Australia. In the case of Spain, it provides the earliest record for Atlantic and Mediterranean European waters, confirming that the species was already present since, at least, 2010. In Australia, its presence on artificial substrates and hull fouling in Western Australia since, at least, 1996 enlarges the distribution of the species to the Indian Ocean (Table 2, Fig. 2). This study also indicates that L. baconi is already present in the Red Sea, which is known as a passing route connecting the Indian Ocean and the Mediterranean Sea. Nevertheless, considering that data of Saudi Arabia was based on molecular data alone, targeted collections are needed in the region to allow for a morphological confirmation.

Along its introduced range, L. baconi mainly inhabits bryozoans and hydroids attached to pontoons, rocky jetties, piers, concrete docks, seawalls, offshore platforms, buoys, mooring ropes, aquaculture facilities and floating debris (McKinney, 1977; LeCroy, 2004; present study). In fact, all records of the present study in the introduced range were registered in artificial structures and human impacted habitats, except for a juvenile which was found in the Grand Récif de Koumac, outside the marina, New Caledonia. As this juvenile was collected from a fish net placed in the water for a year, the specimen probably arrived dragged by the currents from the Koumac marina, where the species is established. Thus, throughout its introduced range, L. baconi is more abundant in artificial habitats, mainly occurring as a fouling organism in commercial ports and marinas, where it can be one of the dom-

inant peracarid species (Saenz-Arias et al., 2022a). Based on this, we suggest recreational boating and commercial shipping, mainly through hull fouling and secondarily ballast waters, as the likely vectors for introduction and secondary spread of L. baconi. Indeed, the species was collected from vessel hulls in different locations along the Spanish and Western Australian coasts. Similarly, Carlton & Eldredge (2009) proposed ballast water or hull fouling as vectors involved in the transport of this amphipod to Hawaiian Islands, and LeCroy (2004) and Fofonoff et al. (2018) suggested hull fouling and ballast water respectively for its transport through the Panama Canal. Within artificial habitats, the association of L. baconi with widely distributed fouling basibionts, such as *B. neritina*, *A.* verticillata, T. inopinata or S. spallanzanii, could have facilitated its spread via hull fouling and subsequent establishment in these habitats. For example, Martínez-Laiz et al. (2022) found that sessile fouling basibionts provided refugia and boosted the probability of the exotic amphipod Caprella mutica Schurin, 1935 remaining attached under flow exposure trials. Besides this, our finding of several specimens in floating ropes in southern Spain also indicates, for the first time, the potential role of marine litter in the secondary spread of this species.

Despite the clear association between L. baconi and artificial habitats in its introduced range, the species has been occasionally found in natural habitats. Valério-Berardo & de Souza (2009) found the species in intertidal ecosystems from Rio de Janeiro, Brazil and Huang et al. (2008) reported L. baconi as one of the dominant species inhabiting the marine sponge Amphimedon viridis Duchassaing & Michelotti, 1864 in shallow (1-2 m depth) seagrass habitat of Saint Joseph Bay, Florida. This indicates that the species could potentially reach natural habitats in other introduced regions, as the Mediterranean, where the species is still restricted to artificial habitats. Other exotic amphipods in the Mediterranean, such as Stenothoe georgiana, Caprella scaura or Paracaprella pusilla, have not been established in natural environments so far, being confined to artificial habitats in the introduced range (Ros et al., 2014a; Cabezas et al., 2019; Martínez-Laiz et al., 2020), but it is worth noting that the level of biofouling NIS spreading in natural habitats is still poorly investigated. On the contrary, high densities of the exotic Jassa slatteryi have already been recorded in Mediterranean natural habitats, including marine protected areas (Navarro-Barranco et al., 2018, 2023). Similarly, the exotic isopod Mesanthura cf. romulea Poore & Lew Ton, 1986 has been observed in *Posidonia* seagrass meadows in Italian coasts (Stamouli et al., 2018). As L. baconi has been traditionally confused with Apocorophium acutum, its potential presence in natural habitats could have been overlooked due to misidentification. Indeed, well-developed populations of A. acutum have been recorded in seaweeds collected from natural rocky shores of the Mediterranean coast of southern Spain (Vázquez-Luis et al., 2008, 2009, 2013, Navarro-Barranco et al., 2018, 2019, 2023). Part of this material has been re-examined during the present study and the validity of the identification of A. acutum has been confirmed. Therefore, to our knowledge, while *A. acutum* is abundant in Mediterranean natural habitats, *L. baconi* is still restricted to artificial ones. However, continuous surveillance is recommended to detect if *L. baconi* can eventually colonise natural habitats within Mediterranean, nearby Atlantic, and other areas within its introduced range.

Regarding its native distribution range, L. baconi was originally described by Shoemaker (1934) from several geographically remote localities (off coast of Peru, Bering Sea and southern California) and it is considered native to the whole Northeast Pacific, from the Bering Sea to the Galapagos Islands and northern Peru (Shoemaker, 1934, 1949; Bousfield & Hoover, 1997; Fofonoff et al., 2018). A narrower native range cannot be ruled out, and it is possible that some of the localities included by Shoemaker (1934) and later studies (Shoemaker, 1949; Barnard, 1979; Bousfield & Hoover, 1997) are part of the introduced range. However, until further morphological or molecular evidence becomes available, we have followed the criterion of previous authors, and a wide putative native range from polar to tropical environments was assumed for the species (Fig. 2). Likewise, certain amphipods, like Caprella irregularis Mayer, 1890, or Caprella laeviuscula Mayer, 1903, also display widerange distributions throughout the North Pacific waters of America, thriving in temperatures spanning from 5°C to 20°C (Laubitz, 1970). In this sense, L. baconi shows a wide environmental tolerance. It demonstrates an ability to tolerate a wide range of water temperatures (Bousfield & Hoover, 1997; LeCroy, 2004) and salinities (18 to 33 psu), being reported also in estuaries (Grabe et al., 2006). For example, we found established populations of L. baconi throughout a year in both the Atlantic and Mediterranean coasts of Spain, supporting its ability to survive seasonal fluctuations in locations where it is introduced. Moreover, our record for Saudi Arabia would increase its salinity tolerance range up to 42 psu. Besides this, most records of L. baconi within its putative native range correspond to natural habitats, such as intertidal and shallow waters, including seagrass beds. In fact, it has been reported as one of the dominant taxa of the epifaunal community associated with the seagrass Zostera marina Linnaeus in San Quintin Bay, Baja California (Quiroz-Vázquez et al., 2005). The species has also been collected from algae, and sand or muddy bottoms (McKinney, 1977; Nelson, 1995; LeCroy, 2004), at depths of 0 to 55 m (Barnard, 1979). While this evidence may support the wide native range assigned to L. baconi, molecular studies have revealed that species with a traditional wide latitudinal distribution in the North Pacific may, in fact, comprise species complexes. This is exemplified by the nudibranch Aeolidia papillosa (Linnaeus, 1761), where populations from California (southern part of its North Pacific distribution area) were recently emerged as a new pseudocryptic species known as Aeolidia loui Kienberger, Carmona, Pola, Padula, Gosliner & Cervera, 2016 (Kienberger et al., 2016). Therefore, further molecular research is essential to understand the native range of L. baconi and to discard the possibility of a species complex of morphologically similar species. The molecular approach has proven invaluable in exploring the native ranges and invasion patterns of other marine amphipod species, such as *Corophium volutator* (Pallas, 1766) (Einfeldt & Addison, 2015), *Caprella mutica* Schurin, 1935 (Ashton *et al.*, 2008), *Caprella scaura* (Cabezas *et al.*, 2014), *Paracaprella pusilla* (Cabezas *et al.*, 2019) or *Jassa* spp. (Beermann *et al.*, 2020) among others.

Taxonomic remarks

Shoemaker (1934, 1949) reported some slight differences among specimens from Peru, California and Bering Sea, particularly in antennae 1 and 2, and in the notch on the pleon margin. However, these dissimilarities were attributed to the state of maturity of the examined specimens. Valério-Barardo & de Souza (2009) identified material from Brazil as L. baconi based on the presence of the well-developed ventromedial acute process on male antenna 2, the position of medial and distal process of article 5 in the same antenna, presence of a median notch in the lateral ridge of the fused urosome, and dactylus of gnathopod 2 with one tooth in the flexor margin. However, differences emerged between the Brazilian specimens and those described by Shoemaker (1934), particularly in the number of robust setae on peduncles articles of antennae, and the absence of robust setae on ventral margin of article 4 of the antenna 2 in Brazilian specimens. In this context, Myers & Nithyanandan (2016) described a new Laticorophium species from Kuwait, L. bifurcatum, mainly based on the absence of robust setae in article 4 of the male antenna 2. Other characters considered to differentiate both species, such as the processes in article 4 and 5 of male antenna 2, can change in size, disposition, and orientation as a function of maturity (Shoemaker, 1949; Otte, 1975; Gouillieux & Sauriau, 2019). Therefore, these characters should be taken with caution. Considering that the specimens of L. baconi recorded by Bousfield & Hoover (1997) and Valério-Berardo & de Souza (2009) were lacking robust setae in article 4 of male antenna 2, Gouillieux & Sauriau (2019) suggested that they could correspond to L. bifurcatum instead of L. baconi. While specimens of the introduced range studied in the present work fit within the original and subsequent description of L. baconi from native and exotic ranges, variability in the robust setae in article 4 of antenna 2 was observed. Although most specimens displayed 2 robust setae, some specimens from Spain and Australia had only one. This adds some uncertainty in the consideration of this character as diagnostic for species identification. A molecular approach would aid to confirm L. bifurcatum as a different species to L. baconi, and to assess whether morphological variability of L. baconi is due to intraspecific variation or to the existence of a species complex. In any case, previous molecular and morphological works on other amphipods have revealed that, when a taxon with different 'forms' or 'varieties' within a complex rapidly spreads into an exotic range, only a single form of the complex is expanding its distribution range through anthropogenic vectors, while the other forms remain in a restricted distribution (e.g., Cabezas *et al.*, 2014; Ros *et al.*, 2014a). Furthermore, molecular evidence has supported that populations of all the worldwide distributed exotic amphipods investigated so far belong to single species, even when some degree of morphological variability is detected (Ashton *et al.*, 2008; Cabezas *et al.*, 2019; Beermann *et al.*, 2020; Martínez-Laiz *et al.*, 2020).

Regarding the body size, Shoemaker (1934, 1949) reported that the largest male specimen measured 3 mm, while the largest female measured 4 mm based on specimens from the putative native range. LeCroy (2004) and Fofonoff *et al.* (2018) similarly recorded adult length ranges of 2-4 mm. Measures of adult specimens obtained during the present study (1.2-4.1 mm) confirmed similar sizes for all the populations within the native and introduced ranges. Indeed, this amphipod could be easily overlooked due to, among other factors, its remarkably small size (Fofonoff *et al.*, 2018).

Ecological notes and invasion success

Laticorophium baconi builds U-shaped tubes (LeCroy, 2004) and similarly to other amphipods, it has brooded embryos and direct development. Unfortunately, information on its life history is still lacking (Fofonoff et al., 2018). Further efforts should be focused on understanding the growth and reproduction patterns of this species (e.g., Takeuchi & Hirano, 1991; Baeza-Rojano et al., 2011), since this information can be relevant in management strategies. Despite this lack of knowledge, there are several traits that could explain its quick and extensive spread worldwide described above. For example, although Barnard (1970) suggested that L. baconi was less abundant in harbours than other corophiids because of a low tolerance to pollution, Grabe et al. (2006) found it on moderately contaminated sediments, and it has been described as copper tolerant (Culver et al., 2012; 2021). The frequent association with human impacted habitats as we found in its introduced range (see above) seems to support this tolerance. Another common feature among widely distributed species is their ability to colonise artificial structures. The greater the abundance of the species, the greater its probability of colonising anthropogenic vectors and expanding to new locations (Floerl et al., 2005; Ros et al., 2020; Revanales et al., 2023). Since L. baconi reaches high densities on pontoons (Saenz-Arias et al., 2022a; present study), it is to be expected that it can easily colonise the hulls of adjacent moored boats and spread by recreational boating (Martínez-Laiz et al., 2019). In fact, L. baconi was found in hull fouling during the present study. Bousfield & Hoover (1997) and LeCroy (2004) suggested that L. baconi could be a good coloniser because of its wide temperature tolerance and ability to colonise a wide range of habitats. The present study confirmed both its ability to survive the seasonal fluctuations along a year in the Atlantic and Mediterranean coast of Spain, and its remarkable colonisation capacity based on experimental evidence. Specifically, densities of near 1,000 specimens per collector were measured after one

month of deployment in marinas of Southern Spain. Furthermore, the present study revealed that specimens of L. baconi also colonised plates and artificial substrates placed in marinas and ports of Madeira, Southern Spain, Italy and Saudi Arabia, and artificial collectors placed in fish farm facilities of Eastern Spain. Moreover, the species was also collected from the water column, as part of the plankton, during nocturnal migrations. The high propensity for local dispersal of this species may, therefore, increase the chances of human-vector uptake, frequency of transportation and, in turn, invasion success (Ros et al., 2020). Likewise, the presence of the species on a great variety of biotic substrates (Table 2) shows the great plasticity of L. baconi to colonise different fouling species (including macroalgae, bryozoans, hydrozoans and other sessile invertebrate species). Finally, we found that the diet of *L. baconi* was mainly based on detritus. This seems to be the general trend in the whole tribe Corophiini since Guerra-García et al. (2014) studied nine species of this tribe (160 specimens) and detritus was the exclusive diet item in all of them. In fact, detritus is usually the dominant component in the diet of amphipods (Guerra-García & Tierno de Figueroa, 2009; Guerra-García et al., 2014), especially in opportunistic species associated to anthropogenic habitats (Guerra-García et al., 2015; Sedano et al., 2020). The high availability of this feeding resource in artificial habitats could also contribute to its invasion success. Based on all this, comprehensive monitoring programmes and ecological assessments should be carried out to quantify and evaluate the expansion of L. *baconi* and its potential effects on invaded ecosystems.

When analysing global patterns of introduced amphipods, Marchini & Cardeccia (2017) pointed out that most cases belong to the family Corophiidae, followed by Aoridae, Ischyroceridae and Caprellidae. Therefore, Corophiidae can be considered a target taxon to search for non-indigenous and invasive species. In this sense, the status of the corophiid L. baconi is still non-indigenous in many areas and has not been treated as an invasive species so far. In New Zealand, McFadden et al. (2007) categorised L. baconi as of minor significance based on Biosecurity New Zealand's risk assessment concerning its potential establishment and associated economic and ecological implications. Recent examples of marine amphipods attaining invasive status in short periods, often leading to negative impacts on native ecosystems and marine aquaculture, highlight the importance of these assessments. For instance, Caprella mutica rapidly becomes invasive, potentially hampering the growth of the mussel Mytilus spp. on aquaculture facilities through interspecific competition for food resources (phytoplankton), in which caprellids benefit from their positioning over mussels, or by the trampling done by caprellids which causes the closing of mussels' valves, thus interrupting their feeding (Turcotte, 2010; Daneliya & Laakkonen, 2012; Almón et al., 2014). The high densities of C. *mutica* measured on oil platforms may also influence the degree to which these structures provide the ecological services of natural reefs by potential interaction with native species (Page et al., 2006). However, interactions can be complex; the potential negative effects of C. mutica on native vagile assemblages in oil platforms contrast with a positive effect on fish, since exotic caprellids provide food subsidy to resident microcarnivorous fish with positive effects on fish condition (Page et al., 2007). Similarly, Collin & Johnson (2014) provided an example of how this invasive caprellid can negatively impact the recruitment of a second invader, Ciona intestinalis (Linnaeus, 1767), an exotic tunicate which damages mussel aquaculture via heavy biofouling of equipment and mussels. Other example of impacts caused by an exotic amphipod on native species has been described for marinas from the Iberian Peninsula and northern Africa. Guerra-García et al. (2011) and Ros et al. (2015) suggested, based on field data, a competitive displacement of the resident Caprella equilibra Say, 1818 by the invasive Caprella scaura. In freshwater ecosystems, exotic amphipods also have an important ecological impact, especially regarding native species displacement, due to a combination of behavioural, physiological and environmental factors (Grabowski et al., 2007a,b). Freshwater amphipods such as Gammarus tigrinus Sexton, 1939 and Chelicorophium curvispinum (G.O. Sars, 1895), strongly affect the food web, not only horizontally (competition, swamping), but also vertically, with predators switching diets at each successful invasion (van der Velde et al., 2000). Dikerogammarus villosus (Sowinsky, 1894) is another high-impact predatory amphipod, which eliminates both native and exotic species (Dick & Platvoet, 2020). Unfortunately, the global ecological impacts of marine exotic species are insufficiently understood, and most meta-analysis focus on large or conspicuous species, while the ecological effects of small exotic invertebrates are usually overlooked or underestimated (Anton et al., 2019). Therefore, future experimental research is necessary to explore if L. baco*ni* is displacing other native species or if it is affecting, among others, the performance of open-sea aquaculture installations.

Taxonomic expertise and scientific collaboration

The growing deficiency in taxonomic expertise impairs the ability to adequately detect and evaluate invasion risks (Ricciardi et al., 2021). In fact, this taxonomic impediment has resulted in underestimation of invasion occurrences (Marchini & Cardeccia, 2017; Carlton & Fowler, 2018). Achieving taxonomic resolution at the species level is necessary for the accurate identification of NIS and to properly elaborate comprehensive lists of taxa and reliable inventories and databases of biodiversity, which are essential for decision-making in bioinvasion management (Martínez-Laiz et al., 2020; Guerra-García et al., 2021b). The molecular approach is an effective tool for species identification and has contributed to better understand invasion patterns and pathways of exotic species (Cabezas et al., 2014; Cao et al., 2016; Antil et al., 2023). However, molecular techniques are insufficient to compensate for the taxonomic impediment, since taxonomic expertise is necessary to corroborate the correct assignment of sequences or to formally describe new taxa (Ricciardi et al., 2021). Unfortunately, the number of taxonomists is suffering a dramatic decline (Hopkins & Freckleton, 2012). Considering the long period necessary for training taxonomists, this decline involves a threat for bioinvasions research and management. Therefore, promoting taxonomic training and exchanging taxonomic knowledge between senior and early-career taxonomists are essential in NIS studies (Guerra-García et al., 2008; Coleman, 2015; Costello, 2020; Katsanevakis et al., 2020; Martínez-Laiz et al., 2020; Ragkousis et al., 2023). Financial support is normally biased towards larger and conspicuous species, which usually have higher social impact in the media (e.g., García-Gómez et al., 2021). Contrarily, taxonomic research on non-charismatic NIS or the so-called 'hidden invaders', which include unicellular taxa, small-sized inconspicuous, vagile invertebrates with cryptic behaviour and challenging taxonomies, are strongly undervalued and should receive a higher funding input since taxonomic expertise is pivotal in these cases (Carlton, 2011; Martínez-Laiz et al., 2020; Saenz-Arias et al., 2022b; Golo et al., 2023). For example, the foundational taxonomic works of Krapp-Schickel (2015) or Conlan et al. (2021) were essential to update the introduced range of the exotic amphipod S. georgiana (Martínez-Laiz et al., 2020) and J. slatteryi respectively. A fine and precise taxonomy was also crucial to detect the presence of L. baconi in the Mediterranean (Gouillieux & Sauriau, 2019). This significant work, based on exhaustive morphological description and detailed observations, revealed that the species could have been overlooked and/ or potentially confused with other Corophiini species in previous studies. Owing to this study, the coauthors of the present study were prompted to re-identify material of old collections and to conduct new sampling programs. The willingness of exchanging opinions and sharing knowledge among colleagues allowed the detection of this exotic in several other worldwide regions. Building strong expert networks at regional, national and international levels ensure the effective transfer of knowledge among taxonomists and invasion ecologists (Martínez-Laiz et al., 2020). Besides taxonomic expertise, studies on natural history of exotic species, including life cycle traits, growing and reproduction patterns, feeding ecology, ability to disperse and colonise, environmental preferences, resistance to pollution, behaviour and interactions with other species, are critical to globally understand marine bioinvasions.

Acknowledgements

Financial support for this study was provided by the Ministerio de Economía y Competitividad (Project CGL2017-82739-P) co-financed by the ERDF, European Union, and predoctoral grants from the Spanish Government to PS-A (Reference FPU20/04016), SR-V (Reference FPU21/0246) and JS-V (Reference PRE2018-086266) and the Regional Basque Government to MS-S (Reference PRE_2020_1_0373). TR was supported by

Government (Project I+D+I, US-1265621, co-financed by the Fondo Europeo de Desarrollo Regional-FEDER). GM-L was supported by a postdoctoral contract Margarita Salas (MSALAS-2022-22337, USE-23012-N) of Ministerio de Ciencia, Innovacion y Universidades. SCh was financially supported by doctoral fellowships by Agência Regional para o Desenvolvimento da Investigação, Tecnologia e Inovação (ARDITI-M1420-09-5369-F-SE-000002). The research conducted in Tunisia by SCh and JS-V received funding from the Regional Activity Centre for Specially Protected Areas. The research conducted in Egypt by OMN was financially supported by the Committee for International Cooperation and Development, CICOPS fellowship (2022), University of Pavia, Italy. SEM pictures were supported by a VII PPIT CITIUS grant from the University of Seville (Project 2022/00000255). The material examined from Corsica was collected during the CORSICABENTHOS expedition (PI: Line Le Gall), with a focus on the small benthic biota, and are the marine component of the "Our Planet Reviewed" programme. The Corsica programme is run by Muséum National d'Histoire Naturelle in partnership with Université de Corse Pasquale Paoli and Office de l'Environnement de la Corse (OEC), with the support of Office Français de la Biodiversité (OFB) and Collectivité Territoriale de Corse (CTC). The CORSICABENTHOS 2 took place in October 2020 in collaboration with Réserve Naturelle des Bouches de Bonifacio. The organizers are grateful to Medeleine Cancemi, Jean-François Cubells, Jean-Michel Culioli and Jean-Michel Palazzi for their support. The material examined from New Caledonia was collected during the "Our Planet Reviewed" - New Caledonia expeditions (2016-2019), a joint project of MNHN and Conservatoire d'Espaces Naturels (CEN) de Nouvelle-Calédonie, funded mainly by the Gouvernement de la Nouvelle-Calédonie, Province Nord, Agence Française de la Biodiversité (AFB), the Lounsbery Foundation, and Office des Postes et Télécommunications (OPT), and inkind support from Mairie de Koumac, Société Nationale de Sauvetage en Mer (SNSM), Régiment du Service Militaire Adapté (SMA) de Koumac, Avis Nouvelle-Calédonie, and Socalait. The expedition operated under permits no. 609002-31/2018/DEPART/YM and 609011-55/2019/ DEPART/JJC issued respectively 27 August 2018 and 22 October 2019 by Direction du Développement Economique et de l'Environnement (DDEE) of Province Nord. Our Planet Reviewed / La Planète Revisitée is a global initiative founded in 2007 by Muséum National d'Histoire Naturelle (MNHN) and Pro-Natura International (PNI). The authors thanks the crew of R.V. Alis for the recovery of Lumun nets (10.17600/18001447). The authors would like to thank two anonymous reviewers for their constructive comments to improve the manuscript. We acknowledge the staff of all the ports, marinas and aquaculture facilities who granted permission for conducting the sampling and observational field studies.

a technical research contract funded by the Andalusian

References

- Ahyong, S.T., Wilkens, S.L., 2011. Aliens in the Antipodes: non-indigenous marine crustaceans of New Zealand and Australia. p. 451-485. In: *In the Wrong Place - Alien Marine Crustaceans: Distribution, Biology and Impacts.* Galil, B.S., Clark, P.F., Carlton, J.T. (Eds). Springer Verlag, Heidelberg.
- Almón, B., Pérez, J., Bañón, R., Trigo, J., 2014. First record of *Caprella mutica* from the Iberian Peninsula: expansion southwards in European waters. *Marine Biodiversity Records*, 7, e30.
- Antil, S., Abraham, J.S., Sripoorna, S., Maurya, S., Dagar, J. et al., 2023. DNA barcoding, an effective tool for species identification: a review. *Molecular Biology Reports*, 50 (1), 761775.
- Anton, A., Geraldi, N.R., Lovelock, C.E., Apostolaki, E.T., Bennett, S. *et al.*, 2019. Global ecological impacts of marine exotic species. *Nature Ecology and Evolution*, 3 (5), 787-800.
- Arfianti, T., Costello, M.J., 2020. Global biogeography of marine amphipod crustaceans: latitude, regionalization, and beta diversity. *Marine Ecology Progress Series*, 638, 83-94.
- Ashton, G.V., Stevens, M.I., Hart, M.C., Green, D.H., Burrows, M.T. et al., 2008. Mitochondrial DNA reveals multiple northern hemisphere introductions of *Caprella mutica* (Crustacea, Amphipoda). *Molecular Ecology*, 17 (5), 1293-1303.
- Australian Museum, 2021. Australian Museum provider for OZCAM. Occurrence dataset https://doi.org/10.15468/ e7susi accessed via GBIF.org on 2023-06-14. https://www. gbif.org/occurrence/1253359422.
- Baeza-Rojano, E., Guerra-Garcia, J.M., Cabezas, M.P., Pacios, I., 2011. Life history of *Caprella grandimana* (Crustacea: Amphipoda) reared under laboratory conditions. *Marine Biology Research*, 7 (1), 85-92.
- Barnard, J.L., 1970. Sublittoral Gammaridea (Amphipoda) of the Hawaiian Islands. *Smithsonian Contributions to Zool*ogy, 34, 1-286.
- Barnard, J.L., 1971. Keys to the Hawaiian marine Gammaridea, 0-30 meters. *Smithsonian Contributions to Zoology*, 58, 1-135.
- Barnard, J.L., 1979. Littoral gammaridean Amphipoda from the Gulf of California and the Galapagos Islands. *Smithsonian Contributions to Zoology*, 271, 1-149.
- Bax, N., Williamson, A., Aguero, M., Gonzalez, E., Geeves, W., 2003. Marine invasive alien species: a threat to global biodiversity. *Marine Policy*, 27 (4), 313-323.
- Beermann, J., Hall-Mullen, A.K., Havermans, C., Coolen, J.W.P., Crooijmans, R.P.M.A. *et al.*, 2020. Ancient globetrotters connectivity and putative native ranges of two cosmopolitan biofouling amphipods. *PeerJ*, 8, e9613.
- Bell, S.S., 1991. Amphipods as insect equivalents? An alternative view. *Ecology*, 72 (1), 350-354.
- Bello, C.L., Cabrera, M.I., 1999. Uso de la técnica microhistológica de Cavender y Hansen en la identificación de insectos acuáticos. *Boletín Entomológico de Venezuela*, 14, 77-79.
- Bergstrom, D.M., Sharman, A., Shaw, J.D., Houghton, M., Janion-Scheepers, C. et al., 2018. Detection and eradication of

a non-native Collembola incursion in a hydroponics facility in East Antarctica. *Biological Invasions*, 20, 293-298.

- Bonifazi, A., Mancini, E., Ventura, D., 2018. First record of the invasive and cryptogenic species *Jassa slatteryi* (Crustacea: Amphipoda) in Italian coastal waters. *Journal of Sea Research*, 136, 37-41.
- Bousfield, E.L, Hoover, P.M., 1997. The amphipod superfamily Corophioidea on the Pacific coast of North America. Part V. Family Corophiidae: Corophiinae, new subfamily: systematics and distributional ecology. *Amphipacifica*, 2, 67-139.
- Cabezas, M.P., 2022. Biological invasions in marine ecosystems: amphipods (Crustacea: Amphipoda) as a model group. *Journal of Marine Science*, 4, 18-21.
- Cabezas, M.P., Xavier, R., Branco, M., Santos, A.M., Guerra-García, J.M., 2014. Invasion history of *Caprella scaura* Templeton, 1836 (Amphipoda: Caprellidae) in the Iberian Peninsula: multiple introductions revealed by mitochondrial sequence data. *Biological Invasions*, 16, 2221-2245.
- Cabezas, M.P., Ros, M., Dos Santos, A.M., Martínez-Laiz, G., Xavier, R. *et al.*, 2019. Unravelling the origin and introduction pattern of the tropical species *Paracaprella pusilla* Mayer, 1890 (Crustacea, Amphipoda, Caprellidae) in temperate European waters: First molecular insights from a spatial and temporal perspective. *NeoBiota*, 47, 43-80.
- Cao, X., Liu, J., Chen, J., Zheng, G., Kuntner, M. et al., 2016. Rapid dissemination of taxonomic discoveries based on DNA barcoding and morphology. *Scientific Reports*, 6 (1), 37066.
- Carlton, J.T., 2011. The Global Dispersal of Marine and Estuarine Crustaceans. p. 545-618. In: In the Wrong Place - Alien Marine Crustaceans: Distribution, Biology and Impacts. Clark, P., Carlton J. (Eds). Invading Nature - Springer Series in Invasion Ecology, Springer, Dordrecht.
- Carlton, J.T, Eldredge, L., 2009. Marine bioinvasions of Hawaii: The introduced and cryptogenic marine and estuarine animals and plants of the Hawaiian archipelago, Bishop *Museum Bulletin in Cultural and Environmental Studies*, 4, 1-202.
- Carlton, J.T., Fowler, A.E., 2018. Ocean rafting and marine debris: a broader vector menu requires a greater appetite for invasion biology research support. *Aquatic Invasions*, 13, 11-15.
- Carvalho, S., Shchepanik, H., Aylagas, E., Berumen, M.L., Costa, F.O. *et al.*, 2023. Hurdles and opportunities in implementing marine biosecurity systems in data-poor regions. *BioScience*, 73 (7), 494-512.
- Coleman, C.O., 2015. Taxonomy in times of the taxonomic impediment–examples from the community of experts on amphipod crustaceans. *Journal of Crustacean Biology*, 35 (6), 729-740.
- Coles, S.L., DeFelice, R.C., Eldredge, L.G., Carlton, J.T., 1999. Historical and recent introductions of non-indigenous marine species into Pearl Harbor, Oahu, Hawaiian Islands. *Marine Biology*, 135 (1), 147-158.
- Collin, S.B., Johnson, L.E., 2014. Invasive species contribute to biotic resistance: negative effect of caprellid amphipods on an invasive tunicate. *Biological Invasions*, 16, 2209-2219.
- Conlan, K.E., Desiderato, A., Beermann, J., 2021. *Jassa* (Crustacea: Amphipoda): a new morphological and molecular assessment of the genus. *Zootaxa*, 4939 (1), 1-191.

Costello, M.J., 2020. Taxonomy as the key of life. *Megataxa*, 1 (2), 105-113.

- Culver, C.S., Johnson, L.T., Lande, M.D., 2012. *IPM for boats: integrated pest management for hull fouling in southern California coastal marinas*. Report No. 2012-2 California Sea Grant College Program Report No. T-074.
- Culver, C.S., Johnson, L.T., Page, H.M., Dugan, J.E., Santschi, C.A., 2021. Integrated pest management for fouling organisms on boat hulls. *North American Journal of Fisheries Management*, 41 (2), 301-328.
- Cuthbert, R.N., Pattison, Z., Taylor, N.G., Verbrugge, L., Diagne, C. *et al.*, 2021. Global economic costs of aquatic invasive alien species. *Science of the Total Environment*, 775, 145238.
- Daneliya, M.E., Laakkonen, H., 2012. The Japanese skeleton shrimp *Caprella mutica* (Amphipoda: Caprellidae) in Sweden (Eastern Skagerrak). *Marine Biodiversity Records*, e36, 1-6.
- Dick, J.T., Platvoet, D., 2000. Invading predatory crustacean *Dikerogammarus villosus* eliminates both native and exotic species. *Proceedings of the Royal Society of London. Series B: Biological Sciences*, 267 (1447), 977-983.
- Drake, J.M., Lodge, D.M., 2004. Global hot spots of biological invasions: Evaluating options for ballast-water management. *Proceedings of the Royal Society of London*, 271, 575-580.
- Einfeldt, A.L., Addison, J.A., 2015. Anthropocene invasion of an ecosystem engineer: resolving the history of *Corophium volutator* (Amphipoda: Corophiidae) in the North Atlantic. *Biological Journal of the Linnean Society*, 115 (2), 288-304.
- Floerl, O., Inglis, G.J., Hayden, B.J., 2005. A risk-based predictive tool to prevent accidental introductions of nonindigenous marine species. *Environmental Management*, 35, 765-778.
- Fofonoff, P.W., Ruiz, G.M., Steves, B., Simkanin, C., Carlton, J.T., 2018. National Exotic Marine and Estuarine Species Information System. http://invasions.si.edu/nemesis. (Accessed: 14 June 2023).
- Foster, J.M., Heard, R.W., Knott, D.M., 2004. Northern range extensions for *Caprella scaura* Templeton, 1836 (Crustacea: Amphipoda: Caprellidae) on the Florida gulf coast and in South Carolina. *Gulf and Caribbean Research*, 16 (1), 65-69.
- Galanidi, M., Aissi, M., Ali, M., Bakalem, A., Bariche, M. *et al.*, 2023. Validated Inventories of Non-Indigenous Species (NIS) for the Mediterranean Sea as Tools for Regional Policy and Patterns of NIS Spread. *Diversity*, 15 (9), 962.
- Galil, B.S., Marchini, A., Occhipinti-Ambrogi, A., 2018. East is east and West is west? Management of marine bioinvasions in the Mediterranean Sea. *Estuarine, Coastal Shelf Science*, 201, 7-16.
- García-Gómez, J.C., Florido, M., Olaya-Ponzone, L., Rey Díaz de Rada, J., Donázar-Aramendía, I. *et al.*, 2021. Monitoring extreme impacts of *Rugulopteryx okamurae* (Dictyotales, Ochrophyta) in El Estrecho Natural Park (Biosphere Reserve). Showing radical changes in the underwater seascape. *Frontiers in Ecology and Evolution*, 9, 639161.
- García-Madrigal, M.S., 2007. Annotated checklist of the amphipods (Peracarida: Amphipoda) from the tropical eastern Pacific. *Contributions to the study of East Pacific Crusta*-

ceans, 4, 63-195.

- Gavira-O'Neill, K., Guerra-García, J.M., Moreira, J., Ros, M., 2018. Mobile epifauna of the invasive bryozoan *Tricellaria inopinata*: is there a potential invasional meltdown? *Marine Biodiversity*, 48, 1169-1178.
- Golo, R., Vergés, A., Díaz-Tapia, P., Cebrian, E., 2023. Implications of taxonomic misidentification for future invasion predictions: Evidence from one of the most harmful invasive marine algae. *Marine Pollution Bulletin*, 191, 114970.
- Gouillieux, B., Sauriau, P.-G., 2019. Laticorophium baconi (Shoemaker,1934) (Crustacea: Amphipoda: Corophiidae: Corophiini): first record in European marine waters. BioInvasions Records, 8 (4), 848-861.
- Grabe, S.A., Karlen, D.J., Holden, C.M., Goetting, B.K., Markham, S.E. *et al.*, 2006. Gammaridean amphipoda of Tampa Bay, Florida (Gulf of Mexico): taxonomic composition, distribution, and association with abiotic variables. *Tampa Bay Estuary Program, Technical Publication*, 05-06, 1-88.
- Grabowski, M., Bacela, K., Konopacka, A., 2007a. How to be an invasive gammarid (Amphipoda: Gammaroidea)–comparison of life history traits. *Hydrobiologia*, 590, 75-84.
- Grabowski, M., Jażdżewski, K., Konopacka, A., 2007b. Alien Crustacea in Polish waters–Amphipoda. *Aquatic Invasions*, 2 (1), 25-38.
- Guerra-García, J.M., Espinosa, F., García Gómez, J.C., 2008. Trends in taxonomy today: an overview about the main topics in taxonomy. *Zoologica Baetica*, 19, 15-49.
- Guerra-García, J.M., Tierno de Figueroa, J.M., 2009. What do caprellids (Crustacea: Amphipoda) feed on? *Marine Biolo*gy, 156, 1881-1890.
- Guerra-García, J.M., Ros, M., Dugo-Cota, A., Burgos, V., Flores-León, A.M. *et al.*, 2011. Geographical expansion of the invader *Caprella scaura* (Crustacea: Amphipoda: Caprellidae) to the East Atlantic coast. *Marine Biology*, 158, 2617-2622.
- Guerra-García, J.M., Tierno de Figueroa, J.T., Navarro-Barranco, C., Ros, M., Sánchez-Moyano, J.E. *et al.*, 2014. Dietary analysis of the marine Amphipoda (Crustacea: Peracarida) from the Iberian Peninsula. *Journal of Sea Research*, 85, 508-517.
- Guerra-García, J.M., Ros, M., Baeza-Rojano, E., 2015. Seasonal fluctuations and dietary analysis of fouling caprellids (Crustacea: Amphipoda) from marinas of southern Spain. *Marine Biology Research*, 11 (7), 703-715.
- Guerra-García, J., Navarro-Barranco, C., Martínez-Laiz, G., Moreira, J., Giráldez, I. *et al.*, 2021a. Assessing environmental pollution levels in marinas. *Science of the Total Environment*, 762, 144169.
- Guerra-García, J.M., Navarro-Barranco, C., Ros, M., Sedano, F., Espinar, R. *et al.*, 2021b. Ecological quality assessement of marinas: An integrative approach combining biological and environmental data. *Journal of Environmental Management*, 286, 112237.
- Hayes, K., Sliwa, C., Migus, S., McEnnulty, F., Dunstan, P., 2005. National priority pests: Part II Ranking of Australian marine pests. An independent report undertaken for the Department of Environment and Heritage by CSIRO Marine Research, 1-106.
- Hirayama, A., 1990. Marine gammaridean Amphipoda (Crus-

tacea) from Hong Kong I. The family Corophiidae, genus *Corophium*. p. 449-485. In: *The marine flora and fauna of Hong Kong and southern China II*. Morton, B. (Ed). Proceedings of the Second International Marine Biological Workshop: The Marine Flora and Fauna of Hong Kong and Southern China, Hong Kong, 2-24 April 1986. Hong Kong University Press, Hong Kong.

- Hopkins, G.W., Freckleton, R.P., 2002. Declines in the numbers of amateur and professional taxonomists: implications for conservation. *Animal Conservation*, 5, 245-249.
- Horton, T., Lowry, J., De Broyer, C., Bellan-Santini, D., Copila-Ciocianu, D. *et al.*, 2023. World Amphipoda Database. https://www.marinespecies.org/amphipoda (Accessed 29 June 2023).
- Huang, J.P., McClintock, J.B., Amsler, C.D., Huang, Y.M., 2008. Mesofauna associated with the marine sponge Amphimedon viridis. Do its physical or chemical attributes provide a prospective refuge from fish predation? Journal of Experimental Marine Biology and Ecology, 362 (2), 95-100.
- IPBES, 2023. Summary for Policymakers of the Thematic Assessment Report on Invasive Alien Species and their Control of the Intergovernmental Science-Policy Platform on Biodiversity and Ecosystem Services. Roy, H. E., Pauchard, A., Stoett, P., Renard Truong, T., Bacher, S., Galil, B.S., Hulme, P.E., Ikeda, T., Sankaran, K.V., McGeoch, M.A., Meyerson, L.A., Nuñez, M.A., Ordonez, A., Rahlao, S.J., Schwindt, E., Seebens, H., Sheppard, A.W., Vandvik, V. (Eds.). IPBES secretariat, Bonn, Germany. https://doi. org/10.5281/zenodo.7430692.
- Katsanevakis, S., Poursanidis, D., Hoffman, R., Rizgalla, J., Rothman, S.B.S. *et al.*, 2020. Unpublished Mediterranean records of marine alien and cryptogenic species. *BioInvasions Records*, 9 (2), 165-182.
- Kienberger, K., Carmona, L., Pola, M., Padula, V., Gosliner, T.M. *et al.*, 2016. *Aeolidia papillosa* (Linnaeus, 1761) (Mollusca: Heterobranchia: Nudibranchia), single species or a cryptic species complex? A morphological and molecular study. *Zoological Journal of the Linnean Society*, 177 (3), 481-506.
- Krapp-Schickel, T., 1993. Suborder Caprellidea. In: The Amphipoda of the Mediterranean. Ruffo, S. (Ed). Mémoires de l'Institute Oceanographique, 13 (3), 773-809.
- Krapp-Schickel, T., 2015. Minute but constant morphological differences within members of Stenothoidae: the *Stenothoe* gallensis group with four new members, keys to *Stenothoe* worldwide, a new species of *Parametopa* and *Sudanea* n. gen. (Crustacea: Amphipoda). Journal of Natural History, 49, 2309-2377.
- Laubitz, D.R., 1970. Studies on the Caprellidae (Crustacea, Amphipoda) of the American North Pacific. *Publications in Biological Oceanography*, 1, 1-89.
- LeCroy, S., 2004. An illustrated identification guide to the nearshore marine and estuarine Gammaridean Amphipoda of Florida, vol. 3. Families Bateidae, Biancolinidae, Cheluridae, Colomastigidae, Corophiidae, Cyproideidae and Dexaminidae. US Environmental Protection Agency, 100 pp.
- Lehtiniemi, M., Ojaveer, H., David, M., Galil, B., Gollasch, S. et al., 2015. Dose of truth-monitoring marine non-indigenous species to serve legislative requirements. *Marine Policy*, 54, 26-35.

- Lowry, J., 2000. Taxonomic status of amphipod crustaceans in the South China Sea with a checklist of known species. *The Raffles Bulletin of Zoology*, 8, 309-342.
- Marchini, A., Cardeccia, A., 2017. Alien amphipods in a sea of troubles: cryptogenic species, unresolved taxonomy and overlooked introductions. *Marine Biology*, 164, 69.
- Martín, A., Díaz, Y., Miloslavich, P., Escobar-Briones, E., Guerra-García, J.M. *et al.*, 2013. Regional diversity of Amphipoda in the Caribbean Sea. *Revista de Biología Tropical*, 61 (4), 1681-1720.
- Martínez-Laiz, G., Ulman, A., Ros, M., Marchini, A., 2019. Is recreational boating a potential vector for non-indigenous peracarid crustaceans in the Mediterranean Sea? A combined biological and social approach. *Marine Pollution Bulletin*, 140, 403-415.
- Martínez-Laiz, G., Ros, M., Guerra-García, J.M., Marchini, A., Fernández-González, V. et al., 2020. Scientific collaboration for early detection of invaders results in a significant update on estimated range: lessons from Stenothoe georgiana Bynum & Fox, 1977. Mediterranean Marine Science, 21 (2), 461-481.
- Martínez-Laiz, G., MacLeod, C.D., Hesketh, A.V., Konecny, C.A., Ros, M. *et al.*, 2022. The journey of hull-fouling mobile invaders: basibionts and boldness mediate dislodgement risk during transit. *Biofouling*, 38 (8), 837-851.
- McKinney, L.D., 1977. The origin and distribution of shallow water gammaridean Amphipoda in the Gulf of Mexico and Caribbean Sea with notes on their ecology. PhD Dissertation, Texas A&M University, 401 pp.
- McFadden, A., Rawdon, T., Gould, B., 2007. Response to a marine incursion of *Styela clava*. *Surveillance*, 34 (1), 1-8.
- Myers, A.A., Nithyanandan, M., 2016. The Amphipoda of Sea City, Kuwait.-The Senticaudata (Crustacea). *Zootaxa*, 4072, 401-429.
- Navarro-Barranco, C., Florido, M., Ros, M., González-Romero, P., Guerra-García, J.M., 2018. Impoverished mobile epifaunal assemblages associated with the invasive macroalga *Asparagopsis taxiformis* in the Mediterranean Sea. *Marine Environmental Research*, 141, 44-52.
- Navarro-Barranco, C., Muñoz-Gómez, B., Saiz, D., Ros, M., Guerra-García, J.M. *et al.*, 2019. Can invasive habitat-forming species play the same role as native ones? The case of the exotic marine macroalga *Rugulopteryx okamurae* in the Strait of Gibraltar. *Biological Invasions*, 21, 3319-3334.
- Navarro-Barranco, C., Ros, M., Tierno de Figueroa, J.M., Guerra-García, J.M., 2020. Marine crustaceans as bioindicators: Amphipods as case study. p. 435-463. In: *Fisheries and aquaculture*. Lovrich, G., Thiel, M. (Eds). Oxford University Press, Oxford.
- Navarro-Barranco, C., Gribben, P. E., Ledet, J., Poore, A.G., 2022. Habitat-complexity regulates the intensity of facilitation along an environmental stress gradient. *Oikos*, 2022 (4), e08818.
- Navarro-Barranco, C., Lanza-Arroyo, P., Gutiérrez-Serrano, J., Moreira, J., 2023. Amphipod assemblages associated with native habitat-forming seaweeds of the Alboran Sea: influence by environmental protection and biogeographical patterns. *Marine and Freshwater Research*, 74, 50-64.
- Nelson, W.G., 1995. Amphipod crustaceans of the Indian River Lagoon: Current status and threats to biodiversity. *Bulletin*

of Marine Science, 57 (1), 143-152.

- Ojaveer, H., Galil, B.S., Campbell, M.L., Carlton, J.T., Canning-Clode, J. *et al.*, 2015. Classification of non-indigenous species based on their impacts: considerations for application in marine management. *PLoS Biology*, 13 (4), e1002130.
- Otte, G., 1975. *A laboratory key for the identification of Corophium species (Amphipoda, Corophiidae) of British Columbia.* Fisheries and Marine Service Research and Development Directorate. Technical Report 519, 24 pp.
- Page, H.M., Dugan, J.E., Culver, C.S., Hoesterey, J.C., 2006. Exotic invertebrate species on offshore oil platforms. *Marine Ecology Progress Series*, 325, 101-107.
- Page, H.M., Dugan, J.E., Schroeder, D.M., Nishimoto, M.M., Love, M.S. *et al.*, 2007. Trophic links and condition of a temperate reef fish: comparisons among offshore oil platform and natural reef habitats. *Marine Ecology Progress Series*, 344, 245-256.
- Pyšek, P., Hulme, P.E., Simberloff, D., Bacher, S., Blackburn, T.M. et al., 2020. Scientists warning on invasive alien species. Biological reviews of the Cambridge Philosophical Society, 95, 1511-1534.
- Quiroz-Vázquez, P., Ibarra-Obando, S.E., Meling-López, A.E., 2005. Composition of the epifaunal community associated with the seagrass Zostera marina in San Quintin Bay, Baja California. *Bulletin, Southern California Academy of Sciences*, 104 (2), 100-112.
- Ragkousis, M., Zenetos, A., Souissi, J.B., Hoffman, R., Ghanem, R. *et al.*, 2023. Unpublished Mediterranean and Black Sea records of marine alien, cryptogenic, and neonative species. *BioInvasions Records*, 12 (2), 339-369.
- Rahim, A.A., Sivajothy, K., Shafie, B.B., Ja'afar, N., Wongkamhaeng, K. *et al.*, 2022. The amphipods (Crustacea: Peracarida) of Southeast Asia and the neighbouring regions: an updated checklist with new records of endemic species. *Phuket Marine Biological Center Research Bulletin*, 78, 42-84.
- Revanales, T., Guerra-García, J.M., Ros, M., 2022. Colonization dynamics of potential stowaways inhabiting marinas: Lessons from caprellid crustaceans. *Water*, 14 (17), 2659.
- Revanales, A.T., Saenz-Arias, P., Ruiz-Velasco, S., Pastor-Montero, M., Martínez-Laiz, G. *et al.*, 2023. Introducciones silenciosas en el Estrecho de Gibraltar y áreas próximas: el caso del crustáceo exótico *Laticorophium baconi* (Shoemaker, 1934). *Almoraima*, 59, 189-202.
- Ricciardi, A., Iacarella, J.C., Aldridge, D.C., Blackburn, T.M., Carlton, J.T. *et al.*, 2021. Four priority areas to advance invasion science in the face of rapid environmental change. *Environmental Reviews*, 29 (2), 119-141.
- Ros, M., Guerra-García, J.M., González-Macías, M., Saavedra, A., López-Fe, C.M., 2013. Influence of fouling communities on the establishment success of alien caprellids (Crustacea: Amphipoda) in Southern Spain. *Marine Biology Research*, 9 (3), 293-305.
- Ros, M., Navarro-Barranco, C., Cabezas, M.P., Vázquez-Luis, M., 2014a. The spreading of the non-native caprellid (Crustacea: Amphipoda) *Caprella scaura* Templeton, 1836 into southern Europe and northern Africa: a complicated taxonomic history. *Mediterranean Marine Science*, 15, 145-155.

Ros, M., Tierno de Figueroa, J.M., Guerra-García, J.M., Navar-

ro-Barranco, C., Lacerda, M.B. *et al.*, 2014b. Exploring trophic strategies of exotic caprellids (Crustacea: Amphipoda): comparison between habitat types and native vs introduced distribution ranges. *Estuarine, Coastal and Shelf Science*, 139, 88-98.

- Ros, M., Vazquez-Luis, M., Guerra-García, J.M., 2015. Environmental factors modulating the extent of impact in coastal invasions: the case of a widespread invasive caprellid (Crustacea: Amphipoda) in the Iberian Peninsula. *Marine Pollution Bulletin*, 98 (1-2), 247-258.
- Ros, M., López De La Rosa, V., Revanales, T., Spinelli, A., Fernández-Romero, A. *et al.*, 2019. Towards a standardized methodology for monitoring and assessing marine mobile epibenthic communities across spatio-temporal scales. *Frontiers in Marine Science Conference Abstract: XX Iberian Symposium on Marine Biology Studies (SIEBM XX)*.
- Ros, M., Navarro-Barranco, C., González-Sánchez, M., Ostalé-Valriberas, E., Cervera-Currado, J.L. *et al.*, 2020. Starting the stowaway pathway: the role of dispersal behavior in the invasion success of low-mobile marine species. *Biological Invasions*, 22, 2797-2812.
- Ros, M., Ashton, G.V., Cabezas, M.P., Cacabelos, E., Canning-Clode, J. *et al.*, 2023. Marine bioinvasions in the Anthropocene: Challenges and opportunities. p. 81-110. In: *Coastal Habitat Conservation: New Perspectives and Sustainable Development of Biodiversity in the Anthropocene*. Espinosa, F. (Ed.), Academic Press, UK.
- Ruiz, G.M., Fofonoff, P.W., Carlton, J.T., Wonham, M.J., Hines, A.H., 2000. Invasion of coastal marine communities in North America: apparent patterns, processes, and biases. *Annual Review of Ecology and Systematics*, 31 (1), 481-531.
- Ruiz-Velasco, S., Ros, M., Guerra-García, J.M., 2023. Estuarine versus coastal marinas: influence of the habitat on the settlement of non-indigenous peracarids on the polychaete Sabella spallanzanii. *Marine Pollution Bulletin*, 197, 115740.
- Saenz-Arias, P., Navarro-Barranco, C., Guerra-García, J.M., 2022a. Influence of environmental factors and sessile biota on vagile epibionts: The case of amphipods in marinas across a regional scale. *Mediterranean Marine Science*, 23 (1), 1-13.
- Saenz-Arias, P., Navarro-Barranco, C., Ros, M., Moreira, J., Guerra-García, J.M., 2022b. Exploring biocontamination in associated macrofaunal assemblages in marinas: Soft bottoms vs artificial hard substrate. Where and what to look for? *Marine Pollution Bulletin*, 185, 114346.
- Scribano, G., Marchini, A., Ros, M., 2021. Population dynamics and life history traits of the non-indigenous *Paranthura japonica* Richardson (1909) in a recently invaded Mediterranean site. *Regional Studies in Marine Science*, 46, 101883.
- Sedano, F., de Figueroa, J.T., Navarro-Barranco, C., Ortega, E., Guerra-García, J.M. *et al.*, 2020. Do artificial structures cause shifts in epifaunal communities and trophic guilds across different spatial scales? *Marine Environmental Research*, 158, 104998.
- Serejo, C.S., Siqueira, S.G.L., 2018. Catalogue of the Order Amphipoda from Brazil (Crustacea, Peracarida): Suborders Amphilochidea, Senticaudata and Order Ingolfiellida. *Zootaxa*, 4431 (1), 1-139.
- Shoemaker, C.R., 1934. Two new species of *Corophium* from the west coast of America. *Journal of the Washington Acad*-

emy of Sciences, 24, 356-360.

- Shoemaker, C.R., 1949. The amphipod genus *Corophium* on the west coast of America. *Journal of the Washington Academy of Sciences*, 39 (2), 66-82.
- Stamouli, C., Akel, E.K., Azzurro, E., Bakiu, R., Bas, A.A. et al., 2018. New Mediterranean biodiversity records (December 2017). Mediterranean Marine Science, 18 (3), 534-556.
- Storey, M., 1996. Native and introduced species of the genus Corophium (Crustacea: Amphipoda) in southeastern Australia. Unpublished Honours Thesis, University of Melbourne.
- Sylvester, F., Kalaci, O., Leung, B., Lacoursière-Roussel, A., Murray, C.C. *et al.*, 2011. Hull fouling as an invasion vector: can simple models explain a complex problem? *Journal* of Applied Ecology, 48 (2), 415-423.
- Takeuchi, I., Hirano, R., 1991. Growth and reproduction of *Caprella danilevskii* (Crustacea: Amphipoda) reared in the laboratory. *Marine Biology*, 110, 391-397.
- Tsiamis, K., Palialexis, A., Connor, D., Antoniadis, S., Bartilotti, C., et al. 2021. Marine Strategy Framework Directive- Descriptor 2, Non-Indigenous Species, Delivering solid recommendations for setting threshold values for non-indigenous species pressure on European seas, EUR 30640EN, Publications Office of the European Union, Luxembourg, 2021, ISBN 978-92-76-32257-3, doi:10.2760/035071, JRC124136.
- Turcotte, C., 2010 La caprelle japonaise Caprella mutica et son impact sur l'e'levage de moules Mytilus spp.: un cas de cleptoparasitisme? PhD thesis. Université du Québec.
- Valério-Berardo, M.T., De Souza, A.M.T., 2009. Description of two new species of the Corophiidae (Amphipoda, Crustacea) and register of *Laticorophium baconi* (Shoemaker, 1934) from Brazilian waters. *Zootaxa*, 2215, 55-68.

- van der Velde, G., Rajagopal, S., Kelleher, B., Musko, I.B., de Vaate, A.B., 2000. Ecological impact of crustacean invaders: general considerations and examples from the Rhine River. *Crustacean Issues*, 12, 3-34.
- Vázquez-Luis, M., Sanchez-Jerez, P., Bayle-Sempere, J.T., 2008. Changes in amphipod (Crustacea) assemblages associated with shallow-water algal habitats invaded by *Caulerpa racemosa* var. *cylindracea* in the western Mediterranean Sea. *Marine Environmental Research*, 65, 416-426.
- Vázquez-Luis, M., Sanchez-Jerez, P., Bayle-Sempere, J.T., 2009. Comparison between amphipod assemblages associated with *Caulerpa racemosa* var. *cylindracea* and those of other Mediterranean habitats on soft substrate. *Estuarine Coastal and Shelf Science*, 84, 161-170.
- Vázquez-Luis, M., Sanchez-Jerez, P., Bayle-Sempere, J.T., 2013. Does the invasion of *Caulerpa racemosa* var. *cylind-racea* affect the feeding habits of amphipods (Crustacea: Amphipoda)? *Journal of the Marine Biological Association* of the United Kingdom, 93 (1), 87-94.
- Winfield, I., Muciño-Reyes, M.D.R., Ortiz, M., Cházaro-Olvera, S., Lozano-Aburto, M.Á., 2015. Biodiversidad de los anfípodos bentónicos (Peracarida: Amphipoda) asociados a macroalgas de Puerto Progreso, Yucatán, México. *Revista Mexicana de Biodiversidad*, 86 (3), 613-619.
- Zenetos, A., Çinar, M.E., Crocetta, F., Golani, D., Rosso, A. et al., 2017. Uncertainties and validation of alien species catalogues: The Mediterranean as an example. *Estuarine, Coastal and Shelf Science*, 191, 171-187.
- Zenetos, A., Gratsia, E., Cardoso, A.C., Tsiamis, K., 2019. Time lags in reporting of biological invasions: the case of Mediterranean Sea. *Mediterranean Marine Science*, 20 (2), 469-475.

Supplementary Data

The following supplementary information is available online for the article: **Text S1.** Detailed information on sampling surveys.

Table S1. Detailed information on voucher material of *Laticorophium baconi* deposited in museums, including Museum Catalogue numbers, sampling locations, coordinates, collection date, substrates and numbers for the specimens. MNCN: Museo Nacional de Ciencias Naturales de Madrid, Spain; MNHN: Muséum National d'Histoire Naturelle, France; MSNPV: Museo di Storia Naturale dell'Università di Pavia, Italy; MZPA: Museum of Zoology of the University of Palermo, Italy; MBMCA: Museo di Biologia Marina "Pietro Parenzan" at the University of Salento, Italy; WAM: Western Australia Museum, Perth, Australia; *Av=Amathia verticillata; Bn=Bugula neritina; Er=Eudendrium racemosum*, Fc=Fouling communities. RAS: Rapid Assessment Survey. **Table S2.** Monthly presence/absence of *Laticorophium baconi* in Puerto América, Cádiz and Palma, Balearic Islands throughout the year 2012. *Substrates absent.